AB ALL SPECS

September, 2022

"We Give Our Best to make a difference in People's Lives"





INDEX

App Banner

- Material
- Specs
- Best Practices
- Push Notifications
- Examples

Category Banner

- Material
- Types of categories
- Specs General
 - o Best Practices General
 - o Examples General
- Specs Price
 - o Best Practices Price
 - o Examples Price

Search Banner

- Material
- Types of categories
- Specs General
 - o Best Practices General
 - Examples General
- Specs Price
 - Best Practices Price
 - Examples Price

Facebook Banner

- Types of banners
- Material FB Contest
- Material FB General
- Material FB Price
- Specs FB Contest
 - o Best Practices Contest
 - o Examples Contest
- Specs FB General
 - Best Practices General
 - Examples General
- Specs FB Price
 - Best Practices Price
 - o Examples Price

Hero Carousel Banner

- Material
- Specs
- Best Practices
- Examples

Direct Mail

- Material
- Specs
- Best Practices
- Examples

Newsletter Banner

- Material
- Types of newsletter
- Specs Corporate
 - Best Practices Corporate
 - Examples Corporate
- Specs E-shop
 - Best Practices E-shop
 - Examples E-shop

Landing Page

- Material
- Specs
- Examples

Coupons & Games

- Material Coupons
 - Examples Coupons
- Material Games
 - Examples Games

Promo Leaflet

- Material Fasa
 - o Specs Fasa
 - Best Practices Fasa
 - o Examples Fasa
- · Material Half Page Vertical
 - Specs Half Page Vertical
 - o Best Practices Half Page Vertical
 - o Examples Half Page Vertical
- Material Half Page Horizontal
 - Specs Half Page Horizontal
 - Best Practices Half Page Horizontal
 - o Examples Half Page Horizontal
- Material Half Page
 - Specs Half Page
 - o Best Practices Half Page
 - o Examples Half Page
- Material Salon
 - o Specs Salon
 - Best Practices Salon
 - Examples Salon
- Material Salon Full
 - Specs Salon Full
 - o Best Practices Salon Full
 - Examples Salon Full
- General Best Practices



APP BANNER

September, 2022

"We Give Our Best to make a difference in People's Lives"









App Banner

Specs



App Banner

App Banner Best Practices

<u>Push Notification text Best Practices</u>



App Banner

Example



Material Requirements

3 Images with no CTA button with the below dimensions:

- 1376x430
- 680x340
- 576x432

List with SKUs:

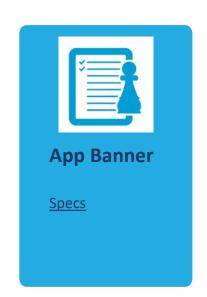
• A list with a minimum of 3 SKUs to be included in the app.

Push Notification text (optional):

A text to pop up as a push notification declaring your product information/sales. (up to 60 characters)









App Banner

App Banner Best Practices

Push Notification text Best Practices



App Banner

Example



APP BANNER - Specs

Device	Mobile
Image Dimensions	1376x430 680x340 576x432
File Type	JPG or PNG
Color Code	Blue: #00AEEF
Max File Size	8MB
Text Font	CF Asty Std
No CTA Button	-

Mobile Sample Images:



1376x430



680x340



576x432







App Banner

Specs



App Banner

App Banner Best Practices

Push Notification text Best Practices



App Banner

Example



APP BANNER – Best Practices

General Material

We use the blue Bubble for the General Material communications.

Answer

- The text inside the Bubble should be up to 7 words.
- Ideally should end with a question in the first plural.
- The answer should be beside the Bubble, and not overcomes the height of the Bubble. Also should be in the second singular.
- CTA Button <u>must</u> not be included.
- In case you want to use sale percentage for a specific product while using the blue bubble it is recommended to use mini red bubble icon targeting your product.
- In case you want to use AB points for your product you must always use AB card plus icon.



PUSH NOTIFICATION – Best Practices

Text Recommendations

Suggested Push Message Text: "Το καλοκαίρι έφτασε. Μοναδική προσφορά "Product Name" -XX%!"


Placement Recommendations

Product codes will be displayed as a carousel under the banner

Push Message Example



Placement Example









App Banner

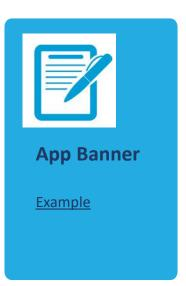
Specs



App Banner

App Banner Best Practices

Push Notification text Best Practices



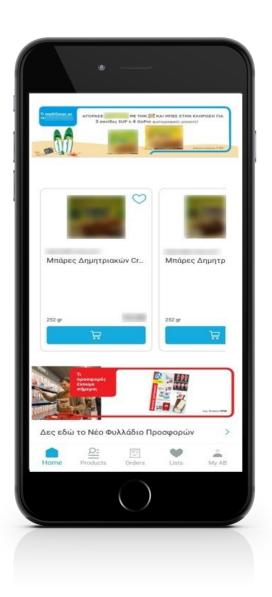


APP BANNER - Example











BANNER CATEGORY

September, 2022

"We Give Our Best to make a difference in People's Lives"







Types of Banner Categories



General Banner Category

Specs
Best Practices
Examples



Promotion
Banner Category

Specs
Best Practices
Examples



Material Requirements

2 Images with the below dimensions:

- 1376x236 (Desktop)
- 752x270 (Mobile)

Landing page:

• A list with minimum 2 SKUs to be included to the landing page or general material (images, text, etc) to create a rich content page









General Banner Category

Specs
Best Practices
Examples



Promotion
Banner Category

Specs
Best Practices
Examples



Types of Banner Categories

There are 2 types of Banner Categories:

General Material

General Material type is being used to provide general information regarding a product through question you provide inside the blue bubble.

Promotion /
Price Material

Promotion / Price Material type is being used to provide sale discount regarding a product in a form of sale percentage.





Requirements



Types of Banner Categories



General Banner Category

Specs
Best Practices
Examples



Promotion Banner Category

Specs
Best Practices
Examples



BANNER CATEGORY General Material - Specs


Device	Desktop
Image Dimensions	1376x236
File Type	JPG or PNG
Color Code	Blue: #00AEEF
Max File Size	8MB
CTA Button Text*	Αγόρασε Online
CTA Button Position	In the middle
Text Font	CF Asty Std

Desktop Sample Image:



Device	Mobile
Image Dimensions	752x270
File Type	JPG or PNG
Color Code	Blue: #00AEEF
Max File Size	8MB
CTA Button Text*	Αγόρασε Online
CTA Button Position	Down & right
Text Font	CF Asty Std

Mobile Sample Image:





BANNER CATEGORY General Material – Best Practices

General Material

We use the blue Bubble for the General Material communications.

Question 7 words max

Answer

- The text inside the Bubble should be up to 7 words.
- Ideally should end with a question in the first plural.
- The answer should be beside the Bubble, and not overcomes the height of the Bubble. Also should be in the second singular.
- In case you want to use sale percentage for a specific product while using the blue bubble it is recommended to use mini red bubble icon targeting your product. (check next slide's example)
- CTA button must not be used when banner take place inside an article as common image.
- In case you want to use AB points for your product you must always use AB card plus icon. (check next slide's example)



BANNER CATEGORY General Material - Example











Types of Banner Categories



General Banner Category

Specs
Best Practices
Examples




Specs
Best Practices
Examples



BANNER CATEGORY Price Material - Specs


Device	Desktop
Image Dimensions	1376x236
File Type	JPG or PNG
Color Code***	Red: #ED1C24
Max File Size	8MB
CTA Button Text	Αγόρασε Online
CTA Button Position	In the middle
Text Font	CF Asty Std

Desktop Sample Image:



Device	Mobile
Image Dimensions	752x270
File Type	JPG or PNG
Color Code***	Red: #ED1C24
Max File Size	8MB
CTA Button Text	Αγόρασε Online
CTA Button Position	Down & right
Text Font	CF Asty Std

Mobile Sample Image:





BANNER CATEGORY Price Material – Best Practices

Promotion /
Price Material

We use the **red** Bubble for the Promotion / Price Material

XX%

- The text inside the Bubble should be the sale percentage.
- End date of the offer should be mentioned below the «s» shape line at the bottom right.
- Sale number and % symbol should have the same size
- Recommended font size for sale percentage:

Desktop: 65pxMobile: 50px



BANNER CATEGORY Price Material - Example







SEARCH BANNER

September, 2022

"We Give Our Best to make a difference in People's Lives"







Types of Search Banner Categories



General Search Banner Category

Specs
Best Practices
Examples



Price Search Banner Category

<u>Specs</u> <u>Best Practices</u> <u>Examples</u>



Material Requirements

2 Images with the below dimensions:

- 1376x236 (Desktop)
- 752x270 (Mobile)

List with SKUs:

• A list with minimum 2 SKUs to be included to the landing page

Related Keywords:

• A list of keywords (up to 10 keywords) that describe your product. Whenever a user search for the keyword within AB webpage your banners will be displayed.









General Search Banner Category

Specs
Best Practices
Examples



Price Search Banner Category

Specs
Best Practices
Examples



Types of Search Banner Categories

There are 2 types of Search Banner Categories:

General Material

General Material type is being used to provide general information regarding a product through question you provide inside the blue bubble.

Promotion /
Price Material

Promotion / Price Material type is being used to provide sale discount regarding a product in a form of sale percentage.







Types of Search Banner Categories



Specs
Best Practices
Examples



Price Search Banner Category

<u>Specs</u> <u>Best Practices</u> <u>Examples</u>



SEARCH BANNER General Material - Specs


Device	Desktop
Image Dimensions	1376x236
File Type	JPG or PNG
Color Code	Blue: #00AEEF
Max File Size	8MB
CTA Button Text*	Αγόρασε Online
CTA Button Position	In the middle
Text Font	CF Asty Std

Desktop Sample Image:



Device	Mobile
Image Dimensions	752x270
File Type	JPG or PNG
Color Code	Blue: #00AEEF
Max File Size	8MB
CTA Button Text*	Αγόρασε Online
CTA Button Position	Down & right
Text Font	CF Asty Std

Mobile Sample Image:





SEARCH BANNER General Material – Best Practices

General Material

We use the blue Bubble for the General Material communications.

Question 7 words max

Answer

- The text inside the Bubble should be up to 7 words.
- Ideally should end with a question in the first plural.
- The answer should be beside the Bubble, and not overcomes the height of the Bubble. Also should be in the second singular.
- In case you want to use sale percentage for a specific product while using the blue bubble it is recommended to use mini red bubble icon targeting your product. (check next slide's example)
- CTA button must not be used when banner take place inside an article as common image.
- In case you want to use AB points for your product you must always use AB card plus icon. (check next slide's example)



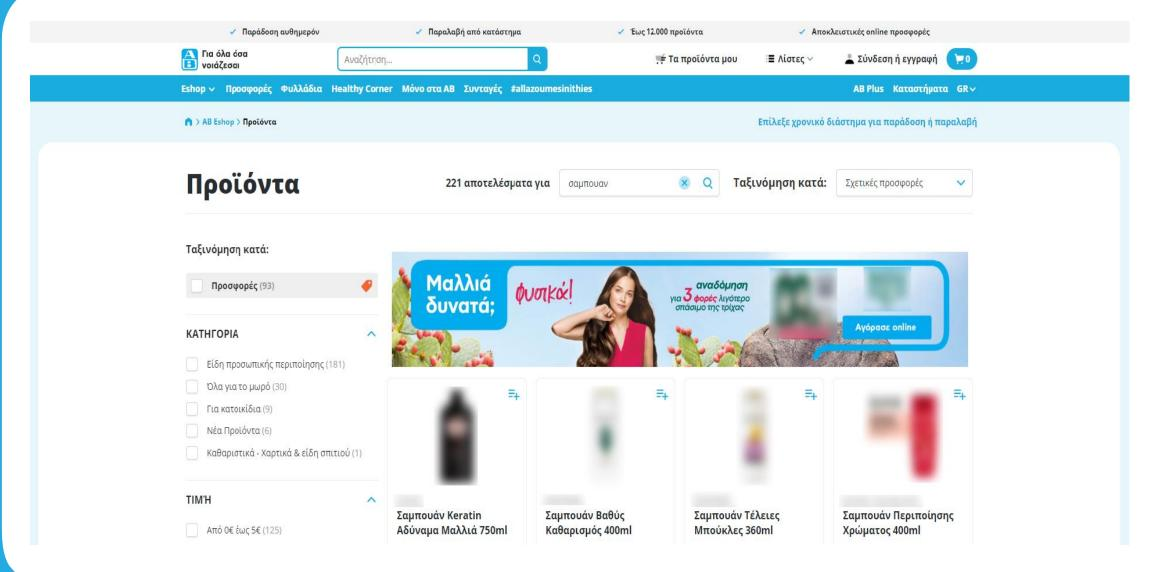
SEARCH BANNER General Material - Example







SEARCH BANNER General Material - After Search Example









Types of Search Banner Categories



General Search Banner Category

Specs
Best Practices
Examples



Specs
Best Practices
Examples



SEARCH BANNER Price Material - Specs

Device	Desktop
Image Dimensions	1376x236
File Type	JPG or PNG
Color Code***	Red: #ED1C24
Max File Size	8MB
CTA Button Text	Αγόρασε Online
CTA Button Position	In the middle
Text Font	CF Asty Std

Desktop Sample Image:



Device	Mobile
Image Dimensions	752x270
File Type	JPG or PNG
Color Code***	Red: #ED1C24
Max File Size	8MB
CTA Button Text	Αγόρασε Online
CTA Button Position	Down & right
Text Font	CF Asty Std

Mobile Sample Image:





SEARCH BANNER Price Material – Best Practices

Promotion /
Price Material

We use the **red** Bubble for the Promotion / Price Material

XX%

- The text inside the Bubble should be the sale percentage.
- End date of the offer should be mentioned below the «s» shape line at the bottom right.
- Sale number and % symbol should have the same size
- Recommended font size for sale percentage:

Desktop: 65pxMobile: 50px



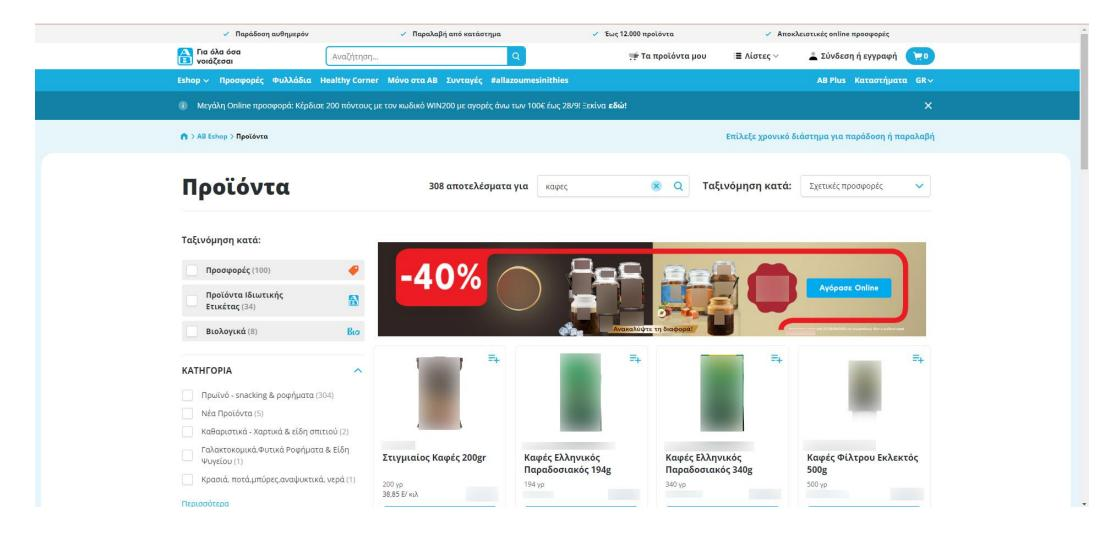
SEARCH BANNER Price Material – Example







SEARCH BANNER Price Material – After Search Example





FACEBOOK BANNER

September, 2022

"We Give Our Best to make a difference in People's Lives"





Types of Facebook Banner



Material Requirements

Facebook Contest
Facebook General Post
Facebook Price Post



Facebook Contest Post

<u>Specs</u> <u>Best Practices</u> <u>Examples</u>



Facebook General Post

Specs
Best Practices
Examples



Facebook Price Post

Specs
Best Practices
Examples



Types of Facebook Banner

There are 2 types of Facebook Banners:

Facebook Contest Post



General Material type is being used to provide general information regarding a contest of a product through question you provide inside the blue bubble.

Facebook Post

General Material General Material type is being used to provide general information regarding a product through question you provide inside the blue bubble.



Promotion / Price Material type is being used to provide sale discount regarding a product in a form of sale percentage.





Types of Facebook Banner



Material Requirements

Facebook Contest
Facebook General Post
Facebook Price Post



Facebook Contest Post

Specs
Best Practices
Examples



Facebook General Post

Specs
Best Practices
Examples



Facebook Price Post

Specs
Best Practices
Examples



Material Requirements – Facebook Contest

1 Image with the below dimensions:

• 1080x1080

Primary Text:

• A text (125 characters max) which is essentially the description for your Facebook ad. It will appear alongside your photo on the Newsfeed and gives potential customers information about your product or service and highlights current offers or unique features to help you gain sales

Headline (optional):

• A text (40 characters max) to grab visitors' attention and make them want to click your ad to learn more.

Terms of the contest:

• A filled doc containing all the terms for the upcoming contest.

CTA Text (optional):

• A call-to-action ad promotes your Page's call-to-action button. The button encourages people to take an action that is important to your business, such as booking appointments or shopping on your website. (10 characters max) – e.g.: Μάθε περισσότερα

Landing page (optional):

• A list with minimum 2 SKUs to be included to the landing page or general material(images, text etc) to build it.

AB logo icon:

• The AB logo icon must always be placed within the "s" shape.

Contact email:

• An email where the winners of the contest should contact to receive their gifts.



Material Requirements – Facebook General Post

1 Image with the below dimensions:

1080x1080

Primary Text:

A text (125 characters max) which is essentially the description for your Facebook ad. It will appear alongside your photo on the Newsfeed and gives potential customers
information about your product or service and highlights current offers or unique features to help you gain sales

Headline (optional):

A text (40 characters max) to grab visitors' attention and make them want to click your ad to learn more.

CTA Text (optional):

• A call-to-action ad promotes your Page's call-to-action button. The button encourages people to take an action that is important to your business, such as booking appointments or shopping on your website. (10 characters max) – e.g.: Μάθε περισσότερα

Landing page (optional):

A list with minimum 2 SKUs to be included to the landing page or general material(images, text etc) to build it.

AB logo icon:

An AB logo icon must always be placed within the "s" shape.



Material Requirements – Facebook Price Post

1 Image with the below dimensions:

1080x1080

Primary Text:

• A text (125 characters max) which is essentially the description for your Facebook ad. It will appear alongside your photo on the Newsfeed and gives potential customers information about your product or service and highlights current offers or unique features to help you gain sales

Headline:

• A text (40 characters max) to grab visitors' attention and make them want to click your ad to learn more.

CTA Text:

• A call-to-action ad promotes your Page's call-to-action button. The button encourages people to take an action that is important to your business, such as booking appointments or shopping on your website. (10 characters max) – e.g.: Αγόρασε τώρα

Landing page:

• A list with minimum 2 SKUs to be included to the landing page or general material(images, text etc) to build it.

AB logo icon:

An AB logo icon must always be placed within the "s" shape.





Types of Facebook Banner



Material Requirements

Facebook Contest
Facebook General Post
Facebook Price Post



Facebook Contest Post

<u>Specs</u> <u>Best Practices</u> <u>Examples</u>



Facebook General Post

Specs
Best Practices
Examples



Facebook Price Post

Specs
Best Practices
Examples




Facebook Contest - Specs

Specs

Device	Desktop, Mobile
Image Ratio	1:1
Image Dimensions	1080x1080
File Type	JPG or PNG
Bubble Color Code	Blue: #00AEEF
Max File Size	10MB
Primary Text	125 characters max
Headline	40 characters max
Text Font	CF Asty Std

Sample Image





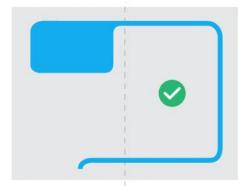
Facebook Contest – Best Practices

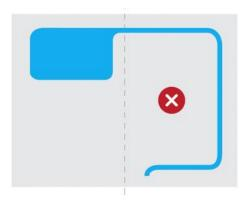
• The "s" shape must NOT be thicker or thinner than it should be.



• The line of the "s" shape should end at least half way through the width of the artboard.





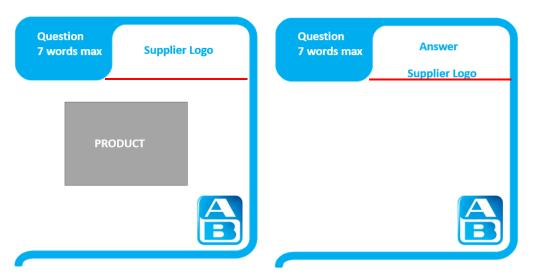




Facebook Contest – Best Practices

- In all Facebook contest posts, we use the blue bubble.
- Have to be clear that the post is about a contest. Use the word "ΔΙΑΓΩΝΙΣΜΟΣ" to your answer.
- The text in the bubble must always be a **question** in the **first plural**.(7 words max)
- The answer can be in the <u>second singular</u> or as in the 1st example here and not overcomes the height of the Bubble.
- AB Logo must always be placed within the "s" shape.
- The reward/gift of the contest should be placed on post. Also has to be written.
- In case you want to use sale percentage for a specific product while using the blue bubble it is recommended to use mini red bubble icon targeting your product.
- In case you want to use AB points for your product you must always use AB card plus icon.







Facebook Contest - Examples









Types of Facebook Banner



Material Requirements

Facebook Contest
Facebook General Post
Facebook Price Post



Facebook Contest Post

Specs
Best Practices
Examples



Facebook General Post

Specs
Best Practices
Examples



Facebook Price Post

Specs
Best Practices
Examples




Facebook General Post - Specs

Specs

Device	Desktop, Mobile
Image Ratio	1:1
Image Dimensions	1080x1080
File Type	JPG or PNG
Bubble Color Code	Blue: #00AEEF
Max File Size	10MB
Primary Text	125 characters max
Headline	40 characters max
Text Font	CF Asty Std

Sample Image



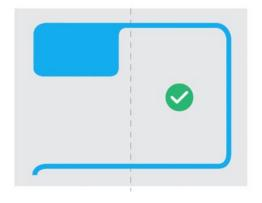


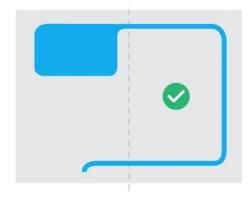
Facebook General Post – Best Practices

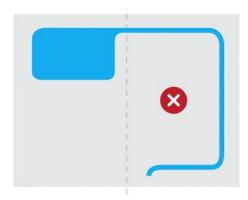
• The "s" shape must NOT be thicker or thinner than it should be.



• The line of the "s" shape should end at least half way through the width of the artboard.



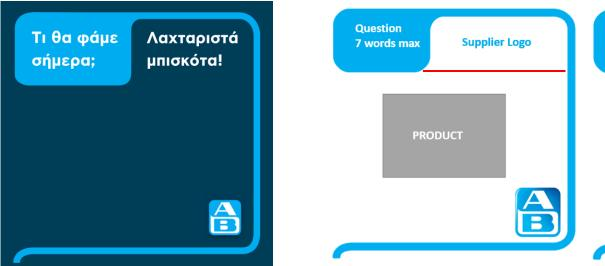


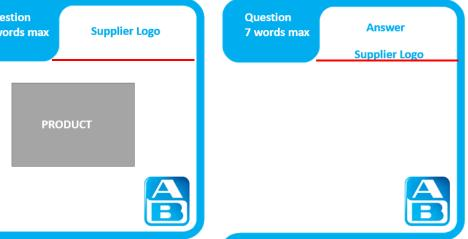




Facebook General Post – Best Practices

- In all General Material Facebook posts, we use the **blue** bubble.
- The text in the bubble must always be a question in the first plural. (7 words max)
- The answer can be in the **second singular** or as in the 1st example here and not overcomes the height of the Bubble.
- **AB Logo** must always be placed within the "s" shape.
- In case you want to use sale percentage for a specific product while using the blue bubble it is recommended to use mini red bubble icon targeting your product.
- In case you want to use AB points for your product you must always use AB card plus icon.







Facebook General Post - Examples











Types of Facebook Banner



Material Requirements

Facebook Contest
Facebook General Post
Facebook Price Post



Facebook Contest Post

Specs
Best Practices
Examples



Facebook General Post

Specs
Best Practices
Examples



Facebook Price Post

Specs
Best Practices
Examples

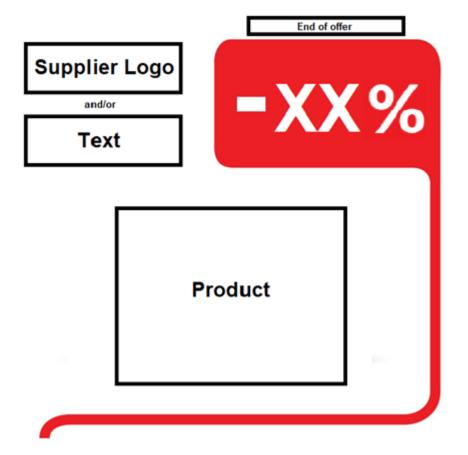


Facebook Price Post - Specs

Specs

Device	Desktop, Mobile
Image Ratio	1:1
Image Dimensions	1080x1080
File Type	JPG or PNG
Bubble Color Code	Red: #ED1C24
Max File Size	10MB
Primary Text	125 characters max
Headline	40 characters max
Text Font	CF Asty Std
CTA text	Shop Now!

Sample Image





Facebook Price Post - Best Practices

- We use the **red** Bubble for the Promotion / Price Material communications.
- The text inside the Bubble should be the <u>sale percentage</u>.
- In the case of materials that use the "s" shape to depict a price or promotion, the line begins from the bottom right corner of the bubble.
- End date of the offer must always be written at top right corner.
- Sale number and % symbol should have the same size
- Recommended font size for sale percentage: 130-140px



Facebook Price Post - Example









HERO CAROUSEL BANNER

September, 2022

"We Give Our Best to make a difference in People's Lives"







Hero Carousel Banner

Specs



Hero Carousel Banner

Best Practices



Hero Carousel Banner

Example



Material Requirements

2 Images with the below dimensions:

- 1440x480 (Desktop)
- 592x370 (Mobile)

Landing page:

• A list with minimum 2 SKUs to be included to the landing page or general material (images, text etc) for landing page to be built.

Copy Text*:

• A text (60 characters max) to grab visitors' attention and make them want to click your CTA button.

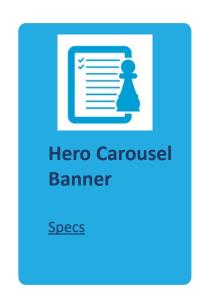
CTA Button Text:

A text for the call-to-action button (or CTA button) which will drive the users to learn more or shop something from the website. Preferred CTA button text: "Μάθε περισσότερα"

* You don't put the copy text or the CTA button on the image, both are placed from AB developer team.









Hero Carousel Banner

Best Practices



Hero Carousel Banner

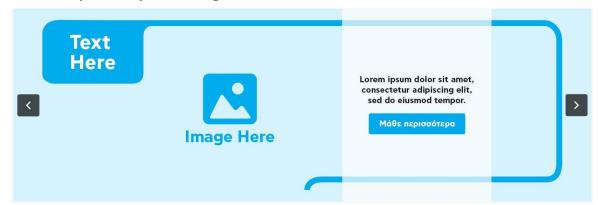
Example



HERO CAROUSEL BANNER - Specs

Device	Desktop
Image Dimensions	1440x480
File Type	JPG or PNG
Color Code	Blue: #00AEEF
Max File Size	8MB
Text Font	CF Asty Std

Desktop Sample Image:



white part of the image along with Copy Text, CTA button and arrows are placed from AB developer team

Mobile Sample Image:

Device	Mobile
Image Dimensions	592x370
File Type	JPG or PNG
Color Code	Blue: #00AEEF
Max File Size	8MB
Text Font	CF Asty Std









Hero Carousel Banner

Specs





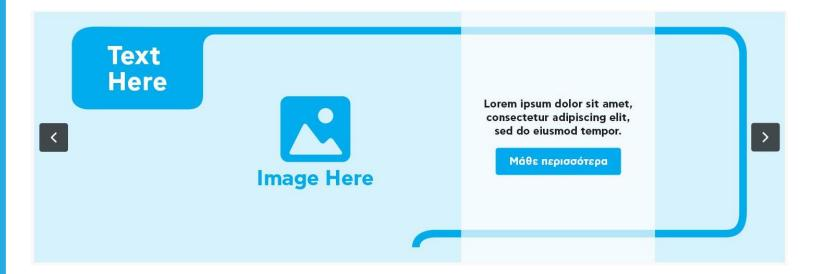
Hero Carousel Banner

Example



HERO CAROUSEL BANNER – Best Practices

- We use the blue Bubble for the General Material communications.
- The text inside the Bubble should be up to 7 words. Ideally should end with a question in the first plural.
- On the right side of the image you **must** leave a space for the copy and the CTA button.
- In case you want to use sale percentage for a specific product while using the blue bubble it is recommended to use mini red bubble icon targeting your product.
- In case you want to use AB points for your product you must always use AB card plus icon.



- You don't put text on the image, AB developer's team handles this section.
- You **don't** put the arrows on the image, AB developer's team handles this section.







Hero Carousel Banner

Specs



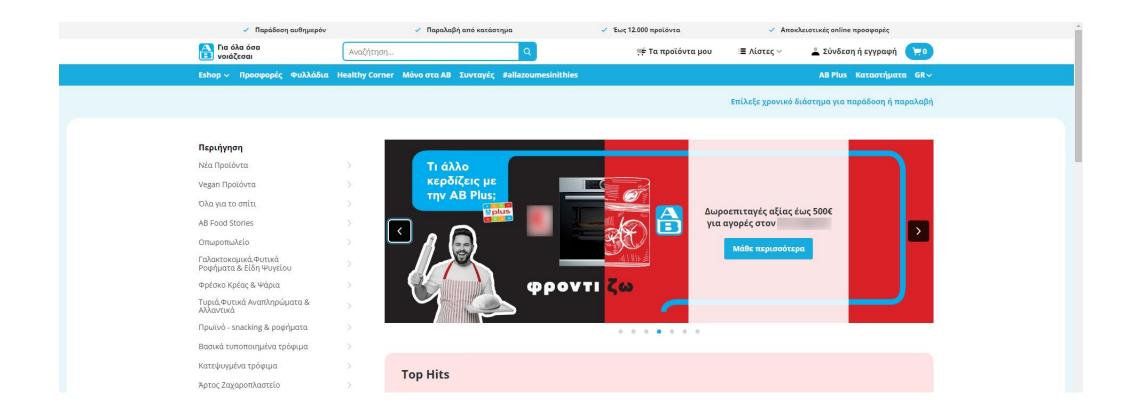
Hero Carousel Banner

Best Practices





HERO CAROUSEL BANNER - Example







NEWSLETTER BANNER

September, 2022

"We Give Our Best to make a difference in People's Lives"







Types of Newsletter Banner



Corporate Newsletter Banner

Specs
Best Practices
Examples



E-shop Newsletter Banner

Specs
Best Practices
Examples



Material Requirements

1 Image with the below dimensions:

• 580x450

Landing page:

• <u>Corporate newsletter</u>: General material (images , text, etc) to create a rich content page or the page can lead to AB Promo Leaflet <u>page</u>.

or

• <u>E-shop newsletter</u>: A list with minimum 2 SKUs to be included to the landing page at AB e-shop <u>page</u>









Corporate Newsletter Banner

Specs
Best Practices
Examples



E-shop Newsletter Banner

Specs
Best Practices
Examples



Types of Newsletter Banner

There are 2 types of Newsletter Banners:

Corporate

Corporate Newsletter banner can use a question to promote a product or a sales promotion leading to a rich content page or to AB Promo Leaflet page. It <u>always</u> uses as CTA button text the phrase: " $M\dot{\alpha}\theta\epsilon$ $\pi\epsilon\rho\iota\sigma\sigma\dot{\sigma}\tau\epsilon\rho\alpha$ ".

E-Shop

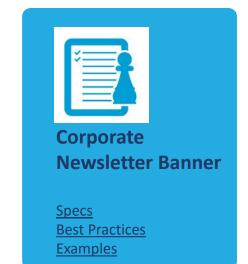
E-Shop Newsletter banner can use a question to promote a product or a sales promotion (recommended) leading to an AB E-Shop page. It <u>always</u> uses as CTA button text the phrase: "**Αγόρασε online**".







Types of Newsletter Banner





Specs
Best Practices
Examples



Corporate Newsletter Banner - Specs

Device	Desktop, Mobile
Image Dimensions	580x450
File Type	JPG or PNG
Color Code	Question → Blue: #00AEEF Promotion → Red: #ED1C24
Max File Size	8MB
CTA Button Text*	Μάθε περισσότερα
CTA Button Color	Blue: #00AEEF or Red: #ED1C24
Text Font	CF Asty Std





Corporate Newsletter Banner – Best Practices

Question 7 words max

Answer

We use the **blue** Bubble if using any type of question.

- The text inside the Bubble should be up to 7 words.
- Ideally should end with a question in the first plural.
- The answer should be beside the Bubble, and not overcomes the height of the Bubble. Also should be in the second singular.
- For Corporate Newsletter Banner it is <u>recommended</u> to use blue Bubble with question.
- In case you want to use sale percentage for a specific product while using the blue bubble it is recommended to use mini red bubble icon targeting your product. (check next slide's example)

XX%

We use the **red** Bubble if using any promotion/sales.

- The text inside the Bubble should be the sale percentage.
- Sale number and % symbol should have the same size
- Recommended font size for sale percentage: 50-55px

CTA BUTTON: Μάθε περισσότερα

Landing Page: Rich content page or AB Promo Leaflet page



Corporate Newsletter Banner – Example









Types of Newsletter Banner



Corporate Newsletter Banner

Specs
Best Practices
Examples




E-shop Newsletter Banner

<u>Specs</u> <u>Best Practices</u> <u>Examples</u>



E-shop Newsletter Banner - Specs

Device	Desktop, Mobile
Image Dimensions	580x450
File Type	JPG or PNG
Color Code	Question → Blue: #00AEEF Promotion → Red: #ED1C24
Max File Size	8MB
CTA Button Text*	Αγόρασε Online
CTA Button Color	Blue: #00AEEF or Red: #ED1C24
Text Font	CF Asty Std







E-shop Newsletter Banner – Best Practices

Question 7 words max

Answer

We use the **blue** Bubble if using any type of question.

- The text inside the Bubble should be up to 7 words.
- Ideally should end with a question in the first plural.
- The answer should be beside the Bubble, and not overcomes the height of the Bubble. Also should be in the second singular.
- In case you want to use sale percentage for a specific product while using the blue bubble it is recommended to use mini red bubble targeting your product. (check next slide's example)

XX%

We use the **red** Bubble if using any promotion/sales.

- The text inside the Bubble should be the sale percentage.
- For E-shop Newsletter Banner it is <u>recommended</u> to use red Bubble with sale percentage.
- Sale number and % symbol should have the same size
- Recommended font size for sale percentage: 50-55px

CTA BUTTON: Αγόρασε Online

Landing Page: AB E-shop page



E-shop Newsletter Banner – Example







LANDING PAGE

September, 2022

"We Give Our Best to make a difference in People's Lives"







Landing Page

Specs



Landing Page



Material Requirements

5 Images with no CTA button with the below dimensions:

- 1440x480 (Desktop) / 592x370 (Mobile)
- 1376x430 (Desktop) / 576x432 (Mobile)
- 1376x236 (Desktop) / 752x237 (Mobile)
- 680x340 (Desktop) / 680x340 (Mobile)
- 576x432 (Desktop) / 572x288 (Mobile)

List with SKUs:

• A list with a minimum of 2 SKUs to be included in.

Text:

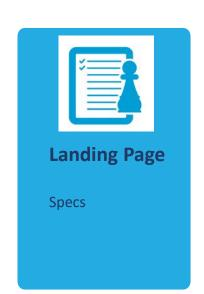
• A text to describe the purpose of the Landing Page.

Video:

• A link to a video that will be related to the Brand and the purpose of the Landing Page.







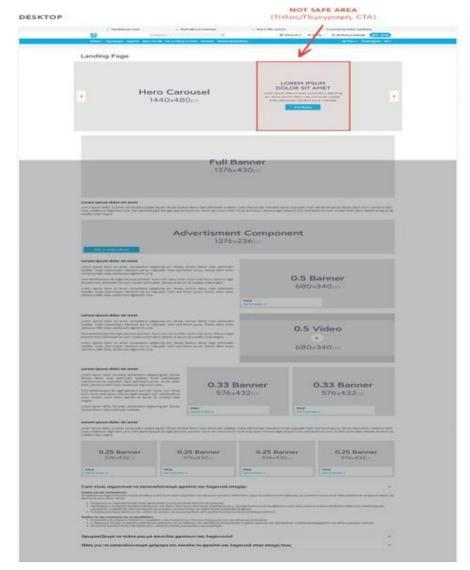




LANDING PAGE - Specs

Device	Desktop
lmage Dimensions	1440x480 1376x430 1376x236 680x340 576x432
File Type	JPG or PNG
Max File Size	8MB
CTA Button	-
Text Font	CF Asty Std
Video Dimensions	608x340

Device	Mobile
Image Dimensions	592x370 576x432 752x237 680x340 572x288
File Type	JPG or PNG
Max File Size	8MB
CTA Button	-
Text Font	CF Asty Std
Video Dimensions	608x340











Specs





LANDING PAGE- Example

αναβαντυρωμένου μάλοκτος, ακαθένα «ρεμιλές κρή και χαρακτρόζεται από ήτα και γένειά μείας). Χρητομοτοιείται για απάλειψη σε ψωμέ, του αφατημένο cos columbras, dimas entires con y aperição de como Organização dos qualificas no no vilorado disenvadas. Me ou no cualidade no como entirespondo dos como entirespondos dos como entirespondos dos como entirespondos como entirespondos dos como entirespondos entirespondos como entirespondos entirespon

συνταγές!

Αγόρασε τώρα το με έκπτωση 20% και φτιάξε τις πιο νόστιμες

Συνταγές



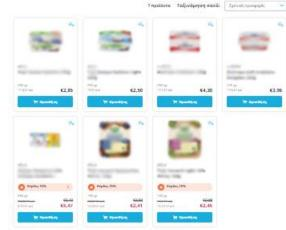
Alliili Općeno Tupi Kpipa







Αγόρασε τα προϊόντα



ΠΑΓΚΟΣΜΙΑ ΗΜΕΡΑ ΖΩΩΝ



Η προσφορά 2+1 Δώρο ισχύει για όλες τις λιχουδιές Pedigree®, Whiskas®, Catisfaction® και Cesar® (εξαιρούνται οι Pedigree® πολυσυσκευασίες).

1 ΑΓΟΡΑ=1 ΔΩΡΕΑ

Με κάθε αγορά ενός δωρίζουμε ένα γεύμα σε Φιλοζωικά Σωματεία.

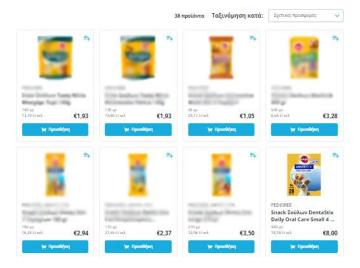


WINNESCADE





Για περισσότερες πληροφορίες και για να λάβετε μέρος στο διαγωνισμό μπείτε στο www.catordog.gr





"Võigosiko; Euglistik ja jatgavid; Väspresso Original
""Ejrespad origa sõpartoring teimu, me õt euvlikstos jat te jacobs Douwe Egberts

Ανακάλυψε τη ΝΕΑ σειρά L'OR FLAVOURS

6.00

Απολουστικός freddo με γεύση καραμέλα, βανίλια ή σοκολάτα. L'OR. Ένα αριστούργημα στη γεύση



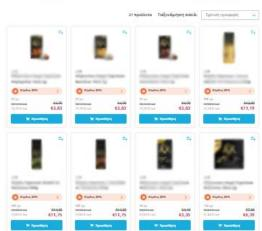
















PROMO LEAFLET

September, 2022

"We Give Our Best to make a difference in People's Lives"







Promo Leaflet

Specs



Promo Leaflet

Promo Leaflet Best Practices



Promo Leaflet



FASA - Material Requirements

2 Product Images Max:

• 35-40mm size max

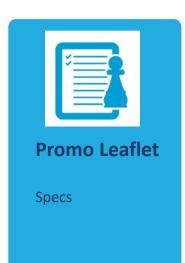
Text:

• A text to describe the product or the sale with a white background.





Material Requirements





Promo Leaflet

Promo Leaflet Best Practices




Promo Leaflet



FASA - Specs

Fasa Dimensions	190x80mm
Design Dimensions	64x80mm
Descriptions Sales Space	126x80mm
Text Font	CF Asty Std
Max Description's size	10pt
Value's Size	22pt Regular 17pt Bold 55pt Bold 7pt Regular 7pt Bold







Material Requirements



Promo Leaflet

Specs



Promo Leaflet

Promo Leaflet Best Practices



Promo Leaflet



FASA – Best Practices

- The designing part will cover 1/3 of the dimension and always has to be on the left part. Some elements can be bigger and cover a bigger part.
- The products' set-up is on your fluency but it has to be in 2 lines.
- If the percentage of the sale is one for every product you can mention it only once in the top right corner.





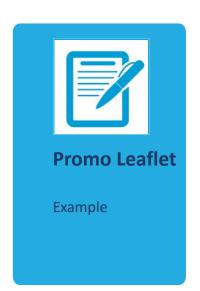


Specs



Promo Leaflet

Promo Leaflet Best Practices





FASA – Example









Promo Leaflet

Specs



Promo Leaflet

Promo Leaflet Best Practices



Promo Leaflet



HALF PAGE VERTICAL - Material Requirements

4 Product Images Max:

• 35-40mm size max

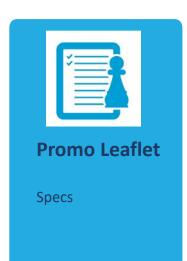
Text:

A text to describe the product or the sale with a white background.





Material Requirements





Promo Leaflet

Promo Leaflet Best Practices



Promo Leaflet



HALF PAGE VERTICAL - Specs

Half Page Dimensions	90x270mm
Design Dimensions	90x90mm
Descriptions Sales Space	90x180mm
Text Font	CF Asty Std
Max Description's size	10pt
Value's Size	22pt Regular 17pt Bold 55pt Bold 7pt Regular 7pt Bold

Half Page Vertical 9x27cm

Design Space 9x9cm

DESCRIPTION -SALES SPACE 90x80mm (WHITE BACKGROUND)

VALUE'S FONT SIZE







Material Requirements



Promo Leaflet

Specs



Promo Leaflet

Promo Leaflet Best Practices



Promo Leaflet



HALF PAGE VERTICAL – Best Practices

- The designing part will cover 1/3 of the dimension and always has to be on the left part. Some elements can be bigger and cover a bigger part
- The products' set-up is on your fluency but it has to be in 2 lines.
- If the percentage of the sale is one for every product you can mention it only once in the top right corner.







Specs



Promo Leaflet

Promo Leaflet Best Practices





HALF PAGE VERTICAL – Example









Promo Leaflet

Specs



Promo Leaflet

Promo Leaflet Best Practices



Promo Leaflet



HALF PAGE HORIZONTAL - Material Requirements

4 Product Images Max:

• 35-40mm size max

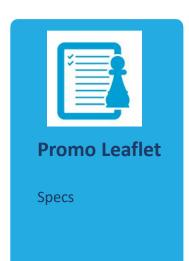
Text:

A text to describe the product or the sale with a white background.





Material Requirements





Promo Leaflet

Promo Leaflet Best Practices



Promo Leaflet



HALF PAGE HORIZONTAL - Specs

Half Page Dimensions	190x125mm
Design Dimensions	64x125mm
Descriptions Sales Space	126x125mm
Text Font	CF Asty Std
Max Description's size	10pt
Value's Size	22pt Regular 17pt Bold 55pt Bold 7pt Regular 7pt Bold

Half Page Horizontally 190x125mm

Design
Space
64x125mm

Comparison of the property of the prope

VALUE'S FONT SIZE







Material Requirements



Promo Leaflet

Specs



Promo Leaflet

Promo Leaflet Best Practices



Promo Leaflet



HALF PAGE HORIZONTAL – Best Practices

- The designing part will cover 1/3 of the dimension and always has to be on the left part. Some elements can be bigger and cover a bigger part.
- The products' set-up is on your fluency but it has to be in 2 lines.
- If the percentage of the sale is one for every product you can mention it only once in the top right corner.







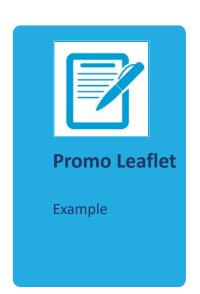
Promo Leaflet

Specs



Promo Leaflet

Promo Leaflet Best Practices





HALF PAGE HORIZONTAL – Example









Promo Leaflet

Specs



Promo Leaflet

Promo Leaflet Best Practices



Promo Leaflet



HALF PAGE - Material Requirements

4-6 Product Images Max:

80mm size max

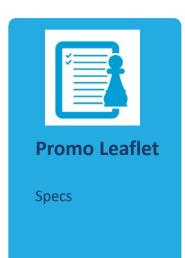
Text:

• A text to describe the product or the sale with a white background.





Material Requirements





Promo Leaflet

Promo Leaflet Best Practices



Promo Leaflet



HALF PAGE - Specs

Half Page Dimensions	190x260mm
Design Dimensions	190x104mm
Descriptions Sales Space	190x156mm
Text Font	CF Asty Std
Max Description's size	10pt
Value's Size	22pt Regular 17pt Bold 55pt Bold 7pt Regular 7pt Bold

DESIGN SPACE 190x104mm

FULL PAGE 19x26cm

DESCRIPTION SALES SPACE
190x156mm
(WHITE BACKGROUND)

VALUE'S FONT SIZE







Material Requirements



Promo Leaflet

Specs



Promo Leaflet

Promo Leaflet Best Practices



Promo Leaflet



HALF PAGE – Best Practices

- The designing part will cover 1/3 of the dimension and always has to be on the left part. Some elements can be bigger and cover a bigger part.
- The products' set-up is on your fluency but it has to be in 2 lines.
- If the percentage of the sale is one for every product you can mention it only once in the top right corner.







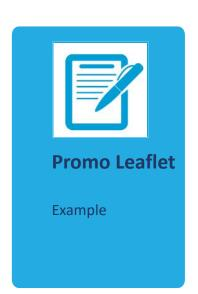
Promo Leaflet

Specs



Promo Leaflet

Promo Leaflet Best Practices





HALF PAGE – Example









Promo Leaflet

Specs



Promo Leaflet

Promo Leaflet Best Practices



Promo Leaflet



Material Requirements

16 Product Images Max:

• 45-50mm size max


Text:

• A text to describe the product or the sale with a white background.





Material Requirements





Promo Leaflet

Promo Leaflet Best Practices

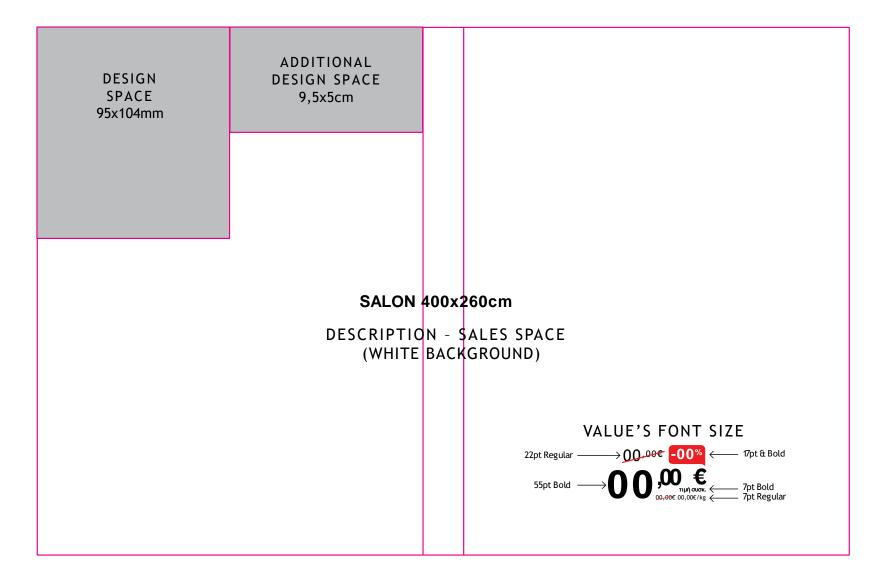


Promo Leaflet



SALON - Specs

Salon Dimensions	400x260mm
Design Dimensions	95x104mm
Additional Design Space	190x156mm
Text Font	CF Asty Std
Max Description's size	10pt
Value's Size	22pt Regular 17pt Bold 55pt Bold 7pt Regular 7pt Bold







Material Requirements



Promo Leaflet

Specs



Promo Leaflet

Promo Leaflet Best Practices



Promo Leaflet



SALON – Best Practices

- The products' set-up is on your fluency
- If the percentage of the sale is one for every product you can mention it only once in the top right corner.







Promo Leaflet

Specs



Promo Leaflet

Promo Leaflet Best Practices





SALON – Example









Promo Leaflet

Specs



Promo Leaflet

Promo Leaflet Best Practices



Promo Leaflet



Material Requirements

15 Product Images Max:

• 45-50mm size max


Text:

• A text to describe the product or the sale with a white background.





Material Requirements





Promo Leaflet

Promo Leaflet Best Practices

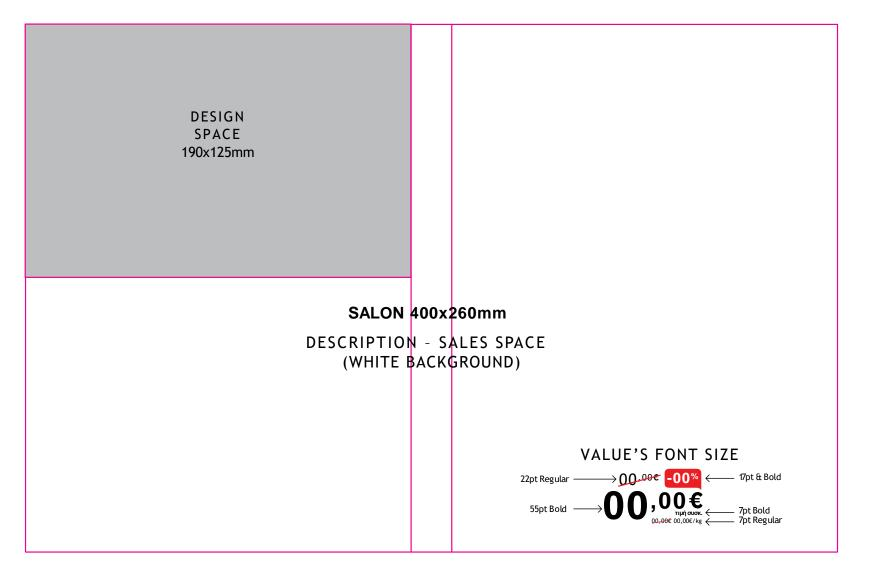


Promo Leaflet



SALON - Specs

Salon Dimensions	400x260mm
Design Dimensions	190x125mm
Additional Design Space	-
Text Font	CF Asty Std
Max Description's size	10pt
Value's Size	22pt Regular 17pt Bold 55pt Bold 7pt Regular 7pt Bold







Material Requirements



Promo Leaflet

Specs



Promo Leaflet

Promo Leaflet Best Practices



Promo Leaflet



SALON – Best Practices

- The products' set-up is on your fluency
- If the percentage of the sale is one for every product you can mention it only once in the top right corner.







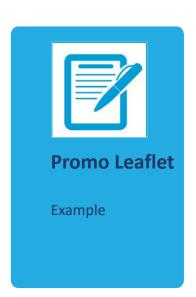
Promo Leaflet

Specs



Promo Leaflet

Promo Leaflet Best Practices





SALON – Example







Material Requirements



Promo Leaflet

Specs



Promo Leaflet

Promo Leaflet Best Practices



Promo Leaflet



GENERAL – Best Practices

- We should have the complete product descriptions and the weight should be written down as kilo: kg & g and liter: It & ml.
- When the product has a different weight than 1kg or 1lt we should write down its weight as it is in kg or lt.
- When we have a GIFT that is for sale in our stores we always have to mention its value.
- We must not use the word SALE. If we want to describe the discount we use -25% or 25% less.
- When we have a new product (first appearance and there is no longer than 2 months to our shelves), we write $\Pi PO \Sigma \Phi OPA \ \Gamma N \Omega PIMIA \Sigma$
- When we have frozen foods we have to mention it (for example: The products are frozen)
- When there are products with alcohol we must mention ΑΠΟΛΑΥΣΤΕ ΥΠΕΥΘΥΝΑ
- The products must be in every format of our storesTa προϊόντα των καταχωρήσεων πρέπει να υπάρχουν σε όλα τα formats των καταστημάτων που απευθύνεται το έντυπο (μέχρι medium)
- When a product has a sticker it isn't an offer. If there is no offer we mention only the price of the product and the weight kilo/liter
- When we have mixed offers we have to mention it to our description. For example 3x000g (2+1 $\tau \epsilon \mu$. $\Delta \Omega PO$) $\Delta EMENH \Pi PO \Sigma \Phi OPA$
- On the bottom we have to write: Οι τιμές ισχύουν για τα εικονιζόμενα είδη



MORE ACTIONS

- To every of our latest's offers we had the ability to have some more actions GENERAL INFOS
- At the beginning of our extra action we should always have the phrase & ΕΠΙΠΛΕΟΝ
- When the extra offer has shopping with a total value, after the amount there has to be a * (000€*) which will send us to the text bellow
 - * Αφορά αγορές που πραγματοποιούνται σε μία ή περισσότερες (ανάλογα με την περίπτωση) συναλλαγές. Ισχύει για τελική αξία προϊόντων αφαιρούμενων τυχόν εκπτώσεων, προσφορών & επιταγών

To each of our previous offers, we have the ability for extra actions

- 1. Buying X of the illustrated packages with the use of AB PLUS you are winning X Points (όφελος 0,00€)
- 2. Buying with a total value 000€ of the illustrated packages with the use of AB PLUS you are winning X points (όφελος 0,00€)
- 3. In case the gift is 6€ sale check we always with points for example With total shopping 000€ with products X with the use of AB PLUS you are winning 200 points = 6€ sale check





September, 2022

"We Give Our Best to make a difference in People's Lives"









Coupons



COUPONS - Material Requirements

Product Images:

• High Quality, Open Document


Text:

• Catch phrase to display on coupon





Material Requirements





COUPONS – Example











Games



GAMES - Material Requirements

Product Images:

• High Quality, Open Document

Text:

Catch phrase to display on coupon

Game Types:

• Falling Items, Match Three, Memory Cards, Moles, Phrase Match, Picker, Quiz, Target Match, Wheel, Word Completion, Drag & Drop, Falling Items, Match Three, Memory Cards

Game Title:

• Up to 30 characters

Game Icon:

200x200 no shadow jpg





Material Requirements





GAMES – Example

Moles



Memory Cards





For more info

@

www2.ab.gr/media

THANK YOU!

